

Government of the District of Columbia Office of the Chief Financial Officer Office of Tax and Revenue

2014 D-41

District of Columbia (DC) Fiduciary Income Tax Forms and Instructions

The following forms are provided in this booklet:

- D-41 Fiduciary income tax return
- D-41P Payment voucher
- FR-127F Extension of time to file a fiduciary tax return
- D-41ES Estimated payment voucher for fiduciary tax return

Contents

Who must file the Form D-41? 1
What other DC tax forms that fiduciaries may need to file? 1
What income must grantors and beneficiaries report on their DC tax returns? 1
What period should the Form D-41 cover? 2
When and where should you file the Form D-41? 2
Penalties and interest 3
Explanation of terms 5
Specific line instructions 6
Calculation C Chart 7
D-41 Fiduciary Income Tax Return 9
D-41P Payment Voucher for Fiduciary Income Tax 13
FR-127F Extension of Time to File a Fiduciary Income Tax Return 17
D-41ES Estimated Payment for Fiduciary Income Tax 21
Need assistance? Back cover

Note: At the time this tax package was printed, line references to federal tax forms were correct.

Who must file the Form D-41?

You must file a 2014 DC Fiduciary Income tax return if you are the fiduciary of a DC estate or trust and:

- The gross income for the estate is \$1,725 or more for the taxable year; or
- The gross income for the trust is \$100 or more for the taxable year.

Do not file a D-41 if you were appointed by a judge to receive a trust or estate and represent only a part of the property of an individual.

Which other DC tax forms may fiduciaries need to file?

D-40 or D-40EZ (Individual Income Tax Return) for a living person

In addition to the Form D-41, a fiduciary who is responsible for the income of a DC resident, such as a minor or someone else unable to administer his or her own assets, must file an individual income tax return for that person if that person meets the income limits.

D-40 for a deceased person

A fiduciary must file a D-40 for the tax year in which the person died unless a spouse/registered domestic partner has filed a joint return for the tax year.

D-41ES Estimated Payments for Fiduciary Income Tax

If you wish to make estimated fiduciary income tax payments, use the D-41ES forms included in this booklet. Send the D-41ES to:

Office of Tax and Revenue PO Box 96150 Washington, DC 20090-6150

D-41P Payment Voucher

If you are sending a payment to the Office of Tax and Revenue (OTR), please staple the payment to the D-41P. Use the D-41P forms in this booklet. Send the D-41P to:

Office of Tax and Revenue PO Box 96153 Washington, DC 20090-6153

D-30 Unincorporated Business Franchise Tax Return

A D-30 must be filed by a trust located outside of DC which has gross income in excess of \$12,000 from DC rental property and/or from a taxable DC trade or business.

FR-127F Extension of Time to File Fiduciary Income Tax Return

An extension of time to file of six months may be granted if a valid extension of time to file is requested. In order to be valid, an FR-127F Extension of Time to File Fiduciary form is due by April 15, 2015. If the due date falls on a Saturday, Sunday, or legal holiday, the return is due the next business day. A request for an extension of time to file is subject to the following considerations:

- a. If you expect to have a balance due when you file your D-41, you must pay with your timely filed extension request. If you do not expect to have a balance due when you file your D-41, you are not required to file a Form FR-127F if you have reasonably estimated your D-41 tax liability and paid the estimated amount of DC income taxes through withholding or estimated tax payment; and
- **b.** You should submit a Form FR-127F if you do not expect to have a balance due and you have not filed a request for an extension of time to file for your federal individual income return but wish to request an extension for your DC income tax return.

Penalty and interest charges are imposed on any tax found owing and not paid on time with the extension request.

An extension of time to file does not extend the due date for paying any tax you may owe. Before you file for an extension, estimate the tax owed and pay it in full with the FR-127F by the due date of the D-41 return. FR-127F forms are in this booklet. Send FR-127F to:

Office of Tax and Revenue PO Box 96161 Washington, DC 20090-6161

D-76 (D-76EZ) DC Estate Tax Return

A fiduciary must file a DC estate tax return if the gross estate is \$1,000,000 or more, even if the federal Estate Tax Return, Form 706 is not required to be filed.

Federal Forms 1099 and 1096 for payees with DC addresses

Fiduciaries representing estates or trusts must file copies of Forms 1099 and 1096 for payees with DC addresses, if such payments are not covered by DC withholding tax statements. This includes estates or trusts that:

- Are engaged in business and making payments to another person for rent, salaries, wages, premiums, annuities, compensation, or other profits; and
- Have earned income of \$600 or more in the taxable year.

What income must grantors and beneficiaries report on their DC tax returns?

Grantors of a trust must report:

- Income distributed to the grantor;
- Income held or accumulated for future distributions;
- Income applied to the payment of premiums on insurance policies on the grantor; and
- Income received from a revocable trust when:
 - The title to any part of the trust is vested in the grantor; or
 - The power to revest in the grantor is vested. (The grantor takes back from his/her designated beneficiary/ ies ownership of trust funds or property for himself/ herself).

Beneficiaries who are DC residents must report income paid or payable from a resident or non-resident trust.

What period should the D-41 cover?

Your filing period may be a calendar year or a fiscal year. If you file a federal Form 1041, the income you report on the D-41 must be based on the same calendar or fiscal year as your Form 1041. A fiduciary may not change from reporting on a calendar year basis to a fiscal year basis or vice versa without written permission from the OTR. To request a period change, write to:

> Office of Tax and Revenue, Audit Division PO Box 556 Washington, DC 20024-0556

When are your taxes due?

April 15, 2015, is the due date for filing your return and paying any taxes due if you are a calendar filer. Fiscal year filers must file by the 15th day of the fourth month after the end of the fiscal year. If the due date falls on a Saturday, Sunday, or legal holiday, the return is due the next business day.

Filing your return

This booklet has all the forms and instructions you will need. You are responsible for filing and paying taxes on time whether or not you receive the printed forms.

Substitute forms

You may file your DC tax return using a computerprepared or computer-generated substitute form, provided the form is approved in advance by the Office of Tax and Revenue (OTR). The fact that a software package is available for retail purchase does not mean that the substitute form has been approved for use. Call or check with the software developer to determine if its form is approved by DC OTR.

• By mail

If mailing a return with a payment, no money due or a refund request, send it to:

Office of Tax and Revenue PO Box 96153 Washington, DC 20090-6153

Do not include more than one return per envelope.

Assembling your D-41

- Do not staple or otherwise damage the Bar Code located in the upper right hand corner of the form or schedule being attached;
- <u>Do not cross out the tax year on the 2014 return.</u> If you are not filing a 2014 fiduciary income tax return, do not use this booklet. Request a booklet for the specific year you are filing by calling our Forms

Center at (202) 442-6546, or visit our Customer Service Administration Center at **1101 4th Street**, **SW, Washington, DC 20024**. You may also visit our website at <u>http://www.taxpayerservicecenter.com</u> for prior year(s) fiduciary income tax booklets/returns;

- Do not staple check, money order or D-41P to the D-41;
- Do staple check or money order to the D-41P, Payment Voucher;
- Do staple Forms W-2 and applicable 1099 to the front of your return;
- Do staple any of the other required documents listed on this page above behind the return;
- Do send in an original, signed DC return with attachments, if applicable, not a copy. Please fold your return only once.

Payment Options

Check or money order

Include a check or money order (US dollars), payable to "DC Treasurer", with your completed return. Write the applicable (decedent's or grantor's) social security number (SSN) or Federal Employer Identification Number (FEIN), daytime telephone number, "2014" and the type of form filed ("D-41") on your payment. Attach your payment to the Form D-41P voucher provided in this booklet. Do not attach either to your return.

Form D-41P, Payment Voucher

Use this form when sending a check or money order (US dollars). Do not staple the voucher to the D-41. Include the D-41P with your D-41.

Electronic Payment Options

By accessing the DC Electronic Taxpayer Service Center (eTSC)

In addition, we offer an easy way to pay your DC fiduciary income tax return on the Internet directly to OTR. This payment option is available to taxpayers who filed a D-41 return prior to submission of the payment. For more information, visit <u>www.taxpayerservicecenter.com</u>.

Refer to the Electronic Funds Transfer (EFT) Payment Guide available on the DC website at <u>www.taxpayerservicecenter.com</u> for instructions for electronic payments. eTSC does not allow the use of foreign bank accounts.

Payment options are as follows:

• **Electronic check (e-check).** E-check is similar to ACH debit, but it is a one-time transaction where the taxpayer provides the banking information at the time of payment instead of storing the information. There is no fee for business e-check payments.

- ACH Credit. ACH credit is for business taxpayers only. There is no fee charged by the OTR, but the taxpayer's bank may charge a fee. The taxpayer directly credits OTR's bank account. A taxpayer does not need to be eTSC registered to use this payment type, and does not need access to the website. Note: When making ACH credit payments through your bank, please use the correct tax type code (00150) and tax period ending date (YYMMDD).
- **ACH Debit.** ACH debit is for registered eTSC business taxpayers only. There is no fee. The taxpayer's bank routing and account numbers are stored within the online eTSC account. This account can be used to pay any existing liability. The taxpayer gives the OTR the right to debit the money from their bank account.
- Credit/Debit Card. The taxpayer may pay the amount owed using Visa®, MasterCard®, Discover® or American Express®. You will be charged a fee that is paid directly to the District's credit card service provider. Payment is effective on the day it is charged.

Note: Dishonored payments. Make sure your check or electronic payment will clear. You will be charged a \$65 fee if your check or electronic payment is not honored by your financial institution and returned to the OTR.

Note: International ACH Transaction (IAT). If you request a refund to be direct deposited into an account outside of the United States, you will receive a paper check. Your payment cannot be drawn on a foreign account. You must pay by money order (US dollars) or credit card instead.

Penalties and Interest

OTR will charge:

- A penalty of 5% per month if you fail to file a return or pay any tax due on time. It is computed on the unpaid tax for each month, or fraction of a month, that the return is not filed or the tax is not paid. It may not exceed an additional amount equal to 25% of the tax due;
- A 20% penalty on the portion of an underpayment of taxes if attributable to negligence. Negligence is a failure to make a reasonable attempt to comply with the law or to exercise ordinary and reasonable care in preparing tax returns without the intent to defraud. One indication of negligence is failure to keep adequate books and records;
- Interest of 10% per year, compounded daily, on a late payment;
- A one-time fee to cover internal collection efforts on any unpaid balance. The collection fee assessed is 10% of the tax balance due after 90 days. Payments received by the OTR on accounts subject to the fee are first applied to the fee, then to the penalty, interest and tax owed;
- A civil fraud penalty of 75% of the underpayment which is attributable to fraud (see DC Code §47-4212).

Criminal Penalties

You will be penalized under the criminal provisions of the DC Code, Title 47, if you are required to file a return or report, or to perform any act, and you:

- Fail to file the return or report timely. If convicted, you will be fined not more than \$1,000 or imprisoned for not more than 180 days, or both, for each failure or neglect;
- Willfully fail to file the return or report timely. If convicted, you will be fined not more than \$5,000 or imprisoned for not more than 180 days, or both;
- Willfully attempt to evade or defeat a tax; willfully fail to collect, account for, or pay a tax; willfully make fraudulent or false statements; or fail to provide information. See DC Official Code §47-4101 through 4107.

These penalties are in addition to penalties under DC Code §22-2405 for false statements (and any other applicable penalties). Corporate officers may be held personally liable for the payment of taxes.

Enforcement Actions

The OTR may use lien, levy, seizure, collection agencies, and liability offset if the taxpayer fails to pay the District within 20 days after receiving a Notice of Tax Due and a demand for payment. Visit <u>www.taxpayerservicecenter.com</u>.

Special filing circumstances

Amended return

File an amended DC return if your DC tax liability for a prior open tax year (usually 3 years) has changed on the D-41 for the year you are amending. To file an amended return for the current year, complete another 2014 DC fiduciary individual income return and fill in the "amended return" oval on the form. Attach a list with explanations of the changes covered by your amended return.

If you are filing an amended return for a prior year, attach a copy of the return filed for that year. You can download forms from <u>www.taxpayerservicecenter.com</u> or call 202-442-6546 to request forms by mail.

If the Internal Revenue Service (IRS) adjusts your individual federal tax return, you must file an amended DC return within 90 days of receiving notice of the federal adjustment. Attach a copy of the adjusted federal return.

Final return

If you are not required to continue filing a return for an entity, fill in the "final return" oval on the return. We will then cancel your filing requirement.

Getting Started

To complete the paper Form D-41, in general you will need:

- A copy of your completed 2014 federal return, as applicable (Form 1041 and any additional forms or worksheets related to the return). You can copy many entries directly from federal Form 1041. Please be careful since the line numbers may differ from the District Form D-41;
- Your applicable 1099 form(s) with DC withholding tax or taxable income;
- The social security number of the owner/decedent if the trust/estate does not have an identification number;
- A pen with black ink;
- A calculator.

Not all items will apply. Fill in only those that do. If an amount is zero, make no entry, leave the line blank.

Do not enter cents. Round to the nearest dollar.

Examples:

\$10,500.50 rounds to \$10,501

\$10,500.49 rounds to \$10,500

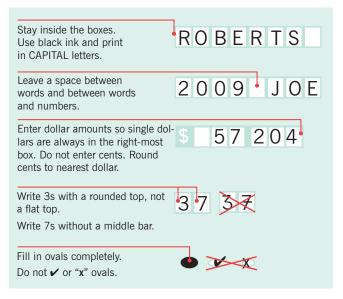
Taxpayer Identification Number(s) (TIN)

You must have a TIN, whether it is a Social Security Number (SSN) or Federal Employer Identification Number (FEIN).

- A SSN is a valid number issued by the Social Security Administration (SSA) of the United States Government. To apply for a SSN, get Form SS-5, Application for a Social Security Card, from your local SSA office or get this form online at <u>www.ssa.gov</u>. You may also get this form by calling 1-800-772-1213;
- A FEIN is a valid number issued by the Internal Revenue Service (IRS). To apply for an FEIN, get Form SS-4, Application for Employer Identification Number, or get this form online at <u>www.irs.gov/businesses</u> by clicking on Employer Identification Number (EIN) under Starting a Business. You may also get this form by calling 1-800-TAX-FORM (1-800-829-3676).

You must wait until you receive either number before you file a DC return. Your return may be rejected if your TIN is missing, incorrect or invalid. You could be subject to a balance due or disallowance of credits or exemptions, if your TIN is missing, incorrect or invalid.

Filling out the form



Personal information

Complete the personal information as instructed using CAPITAL letters and black ink. Use one block per letter, including a space between address fields. Please write clearly, as lack of clarity can delay processing of your return.

Entity type

Fill in the oval that describes the entity for which you are filing.

Trust type

Fill in the oval that describes the trust type as applicable.

Signature

The fiduciary or the person authorized to represent the organization controlling the income of the estate or trust must sign the return. If the return was prepared by a paid preparer, he or she must sign the return and provide their identification number.

Attachments

Attach a copy of the will or trust agreement to this return in PDF format on a CD. Also, if you have not already done so, attach a statement listing the amounts of income of the estate or trust taxable to:

- The estate or trust;
- · Its beneficiaries; and
- The grantor of the trust.

If you filed these documents before, do not file them again unless they have been amended. If the documents are amended after being filed, a copy of the amendment must be filed with the return for the taxable year in which the amendment is made. A statement must also be filed explaining the effect of the change(s). Send in your original return and attachments, if applicable; please keep a copy of the filed return for your records.

Do not understate your taxes

There may be a penalty if an understatement of the tax required to be shown on the D-41 return you file exceeds the greater of:

- 10% of the tax required to be shown on the return; or
- \$2,000.

The penalty is 20% of the excess of the amount required to be shown on the return over the tax shown on the return.

Preparer Tax Identification Number (PTIN)

If you are a paid tax preparer, you are required to have an IRS PTIN issued by the IRS. If you use a paid preparer, they are required to have an IRS PTIN issued by the IRS. Although you may use a paid preparer, you the taxpayer(s) are responsible for the filing and payment of your tax return. A PTIN is a number issued and authorized by the IRS to someone who can prepare or submit a return on your behalf. Please review the tax return before you allow a paid preparer to issue a return on your behalf.

Paid preparers must pay a penalty for understating taxes where:

- The refund or amount due is based on unrealistic information; or
- The preparer should have been aware of a relevant law or regulation; or

• Relevant facts about the return are not adequately disclosed.

Penalties range from \$250 to \$10,000.

Explanation of terms

Beneficiary: Any person who is to receive profits or distributions from an estate or trust.

Estate: All the property and assets of one who has died. An estate comes into existence at the time of an individual's death and continues until the final distribution of its assets to the beneficiaries.

Fiduciary: A person or business with the power to act for another and the responsibility for managing the assets and income of an estate or trust. A fiduciary may be a trustee, an administrator of an estate, a business adviser, attorney, guardian, real estate agent, banker, stockbroker, or title company.

Grantor: The person who creates a trust and transfers the title of the property and assets to another. That person may also be called "trustor," "settlor," or "donor."

Resident Estate: If the deceased was a DC resident at the time of death, then his or her estate is a DC resident estate.

Testamentary (created by will): Created by a will and comes into existence at the time of the creator's death.

Inter Vivos (living): Comes into existence during the lifetime of the person who created it. Often the trust is for a

Calculation A Additions to federal total income	
a Franchise tax deduction used to calculate business income or loss The amount included on federal Form 1040 Schedule C, or Form 1040 Schedule C-EZ.	а
b Franchise tax deduction used to calculate income from rental real estate, royalties, partner- ships, trusts etc. <i>The amount included on federal Form 1065, or on federal Form 1041.</i>	b
c Deductions for an S corporation from federal Form 1120S Includes amounts entered on Lines 8–11 and 14 of Form 1120S. NOTE: IRC Sec. 179 expenses are, for DC purposes, deductible up to \$25,000. A QHTC may deduct up to \$40,000 of such expenses.	С
d Income distributions eligible for income averaging on your federal tax return from federal Form 4972, Lines 6 and 8 Add Lines 6 and 8, enter here.	d
e Any bonus depreciation claimed on the federal return See "NOTE" below Line C.	е
f Total additions Add Lines a-e, enter here and on D-41, Line 2.	f
Calculation B Subtractions from federal total income	
a Taxable interest from U.S. Treasury bonds and other U.S. obligations The amount included in your federal Form 1040, 1040A, or 1040EZ. Also see your federal Form 1099INT.	a
b Taxable amount of social security and tier 1 railroad retirement income from federal Form 1040 or 1040A.	b
c Income reported and taxed on a DC franchise return If the income reported on your federal Form 1040 included any income reported and taxed on a Form D-20 or D-30 (DC Franchise Tax Returns), enter it here.	С
d Total subtractions Add Lines a-c; enter here and on D-41, Line 4.	d

minor or someone else who is unable to administer his or her own assets.

Trust: An entity created to hold assets for the benefit of certain people or entities.

Simple Trust: One which requires that all income be distributed each year rather than being accumulated.

Complex Trust: One that does not qualify as a simple trust.

Resident Trust: A trust is a resident trust if:

- The person who created the testamentary trust was a DC resident at the time of death; or
- The creator of an inter vivos trust was a DC resident at the time the trust was created; or
- The trust consists of property of a DC resident; or
- The trust results from the dissolution of a corporation organized under DC laws.

The residence of the fiduciary does not determine whether the trust is a resident or non-resident of DC.

Specific Line Instructions

Income

Line 1 Federal total income. Enter the amount from your federal Form 1041.

Line 2 Additions to federal total income. This is income, if any, that is taxed by DC but not by the federal government. It also includes deductions taken on the federal return but not allowed by DC. You must add these items back to your federal total income to compute your DC tax. Complete **Calculation A** on page 5.

<u>Note:</u> Unlike the federal government, DC does not allow the additional bonus depreciation under Internal Revenue Code (IRC) Section 168(K), nor the additional IRC Section 179 expenses. Therefore, any such amounts claimed on the federal return cannot be claimed on the DC return. Also, the Net Operating Loss Carry back allowed for federal tax purposes is not allowed for DC tax purposes.

Line 4 Subtractions from federal total income. This is income, if any, that DC does not tax. Subtract it from your federal total income to determine your DC fiduciary income. Complete **Calculation B** on page 5.

Deductions and Exemptions

Line 9 Other deductions. Add amounts on Lines 12, 13, 14, 15a, 15b, 15c and 19 of your federal Form 1041. These include deductions for fiduciary fees; charitable contributions; attorney, accountant, and tax preparer fees; estate tax deductions and other miscellaneous deductions.

Line 10 Exemption. Enter \$1,725 for estates and \$100 for trusts.

If you are filing an estate return and it covers less than a year, you must prorate the exemption amount. Multiply the number of months the estate was active by \$143.75.

To calculate the number of months the estate was active, divide the number of days the estate was active by 30. Any remainder over 15 days counts as a full month.

Example: 196 days divided by 30 = 7 months (6 months plus a remainder of 16 days).

Line 11 Total deductions and exemptions. Add Lines 6-10

Line 12 Taxable fiduciary income. Subtract Line 11 from Line 5.

Line 14 Credit for taxes paid to other states. Add all tax amounts paid to other states that would be deductible for DC tax purposes. To be deductible, taxes paid to other states must be fiduciary income tax paid to another state while a DC resident. In addition, the tax paid must be on income that is of a kind taxable by DC.

Line 15 Net tax on fiduciary income. Line 13 minus Line 14.

Line 16a Income tax withheld. Income tax withheld from the W-2 or 1099 forms.

Line 16b 2014 estimated fiduciary income tax payments.

Line 17 Payments made with extension of time to file from FR-127F calculation, Line 3.

Line 18 If this D-41 is an amended 2014 return, enter payments made with original D-41.

Line 19 Total payments. Add Lines 16a-18.

Line 20 Amount of overpayment. If Line 19 is more than Line 15, subtract Line 15 from Line 19.

Line 21 Amount, if any, to be applied to 2015 estimated tax.

Line 22 Refund. Subtract Line 21 from Line 20.

Line 23 Amount owed. If Line 19 is less than Line 15, subtract Line 19 from Line 15.


Key website resources

- DC Official Code
 <u>http://www.lexisnexis.com/hottopics/dccode/</u>
- DC Regulations
 <u>http://www.dcregs.dc.gov/</u>
- US Department of State Tax Exemption Cards <u>www.state.gov/ofm/tax/</u>
- DC Tax Forms/Publications
 http://otr.cfo.dc.gov/page/tax-forms-and-publications
- Mailing Address for Returns
 <u>http://otr.cfo.dc.gov/node/392882</u>
- Electronic Funds Transfer (EFT) Guide
 http://otr.cfo.dc.gov/publication/electronic-funds-transfer-payment-guide-eft
- NACHA Guidelines
 <u>http://www.nacha.org/</u>
- Social Security Administration
 http://ssa.gov/
- Internal Revenue Service
 <u>http://www.irs.gov</u>

Calculation C

Tax calculation if Line 12 is a loss, go directly to Line 16a, leave Lines 13-15 blank

	, 0	,					
If Line 12 is \$10,000 or less		If Line 12 is over \$10,000 but ≤ \$40,000)	If Line 12 is over \$40,000 but ≤ \$350,000	I	If Line 12 is over \$350,000	
a. Enter amount from Line 12		a. Enter amount from Line 12		a. Enter amount from Line 12		a. Enter amount from Line 12	
b. Tax rate	x 0.04	b. Income Subtractor	-10,000	b. Income Subtractor	-40,000	b. Income Subtractor	-350,000
c. Multiply Line a by Line b		c. Subtract Line b from Line a		c. Subtractor Line b from Line a		c. Subtract Line b from Line a	
d. Enter amount here and on Line 13		d. Tax rate	x0.06	d. Tax rate	x0.085	d. Tax rate	x0.0895
		e. Multiply Line c by Line d		e. Multiply Line c by Line d		e. Multiply Line c by Line d	
		f. Add \$400	400	f. Add \$2,200	2,200	f. Add \$28,550	28,550
		g. Enter total here and on Line 13		g. Enter total here and on Line 13		g. Enter total here and on Line 13	



2014 D-41 Fiduciary Income Tax Return




OFFICIAL USE ONLY

Print in CAPITAL letters using black ink. Leave lines blank that do not apply.

Leave lines blank that do not apply.	Vendor ID#0000
	is your final return
Tax year ending (MMYY) Fill in type of entity: Estate Simple tr	·
Fill in type of trust: Testamentary (created b	
Estate or trust's taxpayer ID number FEIN	Daytime telephone number
Estate or trust name	
Fiduciary's name and title	
Fiduciary's address (number, street and suite/apartment number (if applicable))	Suite/Apartment #
City Sta	ate Zip Code +4
Complete if entity (MMDDYYYY) Complete if ent	tity (MMDDYYYY)
is a trust is an estate Date created Date dec	eased's death
(MMDD)	(MMDD)
If trust ended in 2014, enter date If estate end	ded in 2014, enter date
Name of grantor Has a DC D-76	or D-76EZ estate tax return been filed? Yes No
Address of grantor (number and street) If no, will one be	e filed? Yes No
City State Zip Code	
Income	Round cents to nearest dollar. If amount is zero, leave line blank.
1 Federal total income from federal Form 1041. Fill in if loss	
2 Additions to federal total income from Calculation A, line f, page 5 of instructions.	2 \$
3 Add Lines 1 and 2. Fill in if loss	3 \$
4 Subtractions from federal total income from Calculation B, line d, page 5 of instructions	
	5 \$.00
5 Total DC fiduciary income Subtract Line 4 from Line 3. If zero or a loss, Fill in it loss stop here; do not fill in rest of form.	5 0
Deductions and exemptions	
6 Interest from federal Form 1041.	6 \$
7 Taxes Subtract the state, local and DC franchise tax entered on federal Form 1041.	7 \$.00
8 Deduction for distributions to beneficiaries from federal Form 1041.	8 \$.00
9 Other deductions Enter total of Lines 12, 13, 14, 15a, 15b, 15c and 19 from federal Form 10	041. 9 \$ 00
10 Exemption Enter \$1,725 for estates and \$100 for trusts. If the estate ended during 2014, prorate the exemption. See page 6 for instructions.	10 \$ 00
11 Total deductions and exemptions Add Lines 6–10.	11 \$.00
12 Taxable fiduciary income Subtract Line 11 from Line 5. Fill in if loss	12 \$
12 Taxable Huuciary Income Subtract Line 11 from Line 5. Fill III II 1055	

D-41 PAGE 2		
SSN or FEIN		
Tax and payments See instructions.		
13 Tax on fiduciary income	13 \$	00
14 Credit for taxes paid to other states Credit may not exceed amount on Line 13. See instructions, page 6. Attach copy of state return.	14 \$.00
15 Net tax on fiduciary income Line 13 minus Line 14.	15 \$	00
16a Income tax withheld	16a \$	00
16b 2014 estimated fiduciary income tax payments	16b \$	00
17 Payments made with extension of time to file from FR-127F calculation, Line 3	17 \$	00
18 If this is an amended 2014 return, payments made with original 2014 D-41	1 18 \$	00
19 Total payments Add Lines 16a-18.	19 \$.00
20 Amount of overpayment \$ 20 Amou 23 Amou	s less than Line 15 subtract Line 19 from Line 15. Int owed	.00
21 Amount, if any, to be applied to 2015 estimated tax Paymen Attach c Attach c	nt check or money order (US dollars) to the D-41P voucher or	nly:
make it	payable to: DC Treasurer. Write the estate or trust's SSN EIN and "2014 D-41" on the payment.	
Will this refund you requested go to an account outside the U.S.? Yes No	See instructions	
Signature Under penalties of law, I declare that I have examined this return and, to the be		
Declaration of paid preparer is based on the information available to the prepar Signature of fiduciary or officer representing the fiduciary Date	rer.	
Signature of paid preparer Preparer's Tax	x Identification Number (PTIN)	
Preparer's address (number and street) City	State Zip Code	
Send your signed and completed original return to: Office of Tax and Revenue PO Box 96153 Washington DC 20090-6153		



2014 D-41 Fiduciary Income Tax Return



OFFICIAL USE ONLY

Print in CAPITAL letters using black ink. Leave lines blank that do not apply.

Leave lines blank that do not apply.	Vendor ID#0000
	is your final return
Tax year ending (MMYY) Fill in type of entity: Estate Simple tr	·
Fill in type of trust: Testamentary (created b	
Estate or trust's taxpayer ID number FEIN	Daytime telephone number
Estate or trust name	
Fiduciary's name and title	
Fiduciary's address (number, street and suite/apartment number (if applicable))	Suite/Apartment #
City Sta	ate Zip Code +4
Complete if entity (MMDDYYYY) Complete if ent	tity (MMDDYYYY)
is a trust is an estate Date created Date dec	eased's death
(MMDD)	(MMDD)
If trust ended in 2014, enter date If estate end	ded in 2014, enter date
Name of grantor Has a DC D-76	or D-76EZ estate tax return been filed? Yes No
Address of grantor (number and street) If no, will one be	e filed? Yes No
City State Zip Code	
Income	Round cents to nearest dollar. If amount is zero, leave line blank.
1 Federal total income from federal Form 1041. Fill in if loss	
2 Additions to federal total income from Calculation A, line f, page 5 of instructions.	2 \$
3 Add Lines 1 and 2. Fill in if loss	3 \$
4 Subtractions from federal total income from Calculation B, line d, page 5 of instructions	
	5 \$.00
5 Total DC fiduciary income Subtract Line 4 from Line 3. If zero or a loss, Fill in it loss stop here; do not fill in rest of form.	5 0
Deductions and exemptions	
6 Interest from federal Form 1041.	6 \$
7 Taxes Subtract the state, local and DC franchise tax entered on federal Form 1041.	7 \$.00
8 Deduction for distributions to beneficiaries from federal Form 1041.	8 \$.00
9 Other deductions Enter total of Lines 12, 13, 14, 15a, 15b, 15c and 19 from federal Form 10	041. 9 \$ 00
10 Exemption Enter \$1,725 for estates and \$100 for trusts. If the estate ended during 2014, prorate the exemption. See page 6 for instructions.	10 \$ 00
11 Total deductions and exemptions Add Lines 6–10.	11 \$.00
12 Taxable fiduciary income Subtract Line 11 from Line 5. Fill in if loss	12 \$
12 Taxable Huuciary Income Subtract Line 11 from Line 5. Fill III II 1055	

D-41 PAGE 2		
SSN or FEIN		
Tax and payments See instructions.		
13 Tax on fiduciary income	13 \$	00
14 Credit for taxes paid to other states Credit may not exceed amount on Line 13. See instructions, page 6. Attach copy of state return.	14 \$.00
15 Net tax on fiduciary income Line 13 minus Line 14.	15 \$	00
16a Income tax withheld	16a \$	00
16b 2014 estimated fiduciary income tax payments	16b \$	00
17 Payments made with extension of time to file from FR-127F calculation, Line 3	17 \$	00
18 If this is an amended 2014 return, payments made with original 2014 D-41	1 18 \$	00
19 Total payments Add Lines 16a-18.	19 \$.00
20 Amount of overpayment \$ 20 Amou 23 Amou	s less than Line 15 subtract Line 19 from Line 15. Int owed	.00
21 Amount, if any, to be applied to 2015 estimated tax Paymen Attach c Attach c	nt check or money order (US dollars) to the D-41P voucher or	nly:
make it	payable to: DC Treasurer. Write the estate or trust's SSN EIN and "2014 D-41" on the payment.	
Will this refund you requested go to an account outside the U.S.? Yes No	See instructions	
Signature Under penalties of law, I declare that I have examined this return and, to the be		
Declaration of paid preparer is based on the information available to the prepar Signature of fiduciary or officer representing the fiduciary Date	rer.	
Signature of paid preparer Preparer's Tax	x Identification Number (PTIN)	
Preparer's address (number and street) City	State Zip Code	
Send your signed and completed original return to: Office of Tax and Revenue PO Box 96153 Washington DC 20090-6153		

D-41P Payment Voucher

See instructions on back.

	Unice of Ta			ler (made payable to DC Treasurer) attached to: ashingon, DC 20090-6153.
Government of the District of Columbia	2014 D-41P	Payment Vou Fiduciary Inc		
portant: Print in CAPITAL let	ers using black ink. Make	check or money order p	ayable to: DC Treasu	rer
Payment amount (dollars only)		. 00		OFFICIAL USE ONLY
Estate or trust's federal employ	er ID number Es	state or trust's social secur	ity number	Vendor ID#0000
Estate or trust name				Tax period ending (MMYY)
iduciary's name and title				
	reet and anartment number	if applicable)		
iduciary s address (number, si				
City			State	Zip Code +4
Revised 05/14		2014 D-	-41P P1	
		Payment	Voucher	
Government of the District of Columbia	2014 D-41P ters using black ink. Make	Fiduciary Inc	come Tax	
(dollars only)				OFFICIAL USE ONLY Vendor ID#0000
Estate or trust's federal employ	er umber E	state or trust's social secu	niy humber	
Estate or trust name				Tax period ending (MMYY)
Fiduciary's name and title				
Fiduciary's address (number, s	reet and apartment number	r if applicable)		
City			State	Zip Code +4

Instructions for D-41P - please print clearly

Use the D-41 Payment Voucher to make any payment due on your D-41 return.

- Do not use this voucher to make estimated tax payments;
- Enter your payment amount;
- Enter your estate or trust FEIN or SSN;
- Enter name(s) and address(es) exactly as they are on your D-41 return;
- Make your check or money order payable to: DC Treasurer;
- Write the estate or trust FEIN/SSN, tax period and D-41 on your payment;
- Staple the payment to the D-41P Payment Voucher do not attach your payment to your return;
- Mail the D-41P with payment attached and D-41 return to the Office of Tax and Revenue, PO Box 96153, Washington, DC 20090-6153.

Notes:

- If your liability exceeds \$5,000 in any period, **you must pay electronically**. Visit www.taxpayerservicecenter.com.
- For electronic filers, in order to comply with banking rules, you will be asked the question "Will the funds for this payment come from an account outside of the United States?". If the answer is yes, you will be required to pay by check or credit card. Please notify this agency if your response changes in the future. If your payment is rejected, you may be subject to the District's dishonored check fee and additional penalties and interest.

D-41P Payment Voucher

See instructions on back.

Detach at perforat				order (made payable to DC Treasurer) attached to: Washingon, DC 20090-6153.
		Fiduciary	Voucher for Income Tax	
Payment amount \$ dollars only)	ising black ink. Мак	e check or money	00	OFFICIAL USE ONLY
Estate or trust's federal employer ID	number E	Estate or trust's socia		Vendor ID#0000
Estate or trust name				Tax period ending (MMYY)
iduciary's name and title				
City Revised 05/14			2014 D-41P P1 Payment Voucher	Zip Code +4
portant: Print in CAPITAL letters		Fiduciary	Voucher for / Income Tax order payable to: DC Tr	1 4 0 4 1 0 4 1 0 0 0 0 0 0
Payment amount dollars only)			00	OFFICIAL USE ONLY Vendor ID#0000
Estate or trust's federal employer ID	number	Estate or trust's soci	al security number	Vendor ID#0000
Estate or trust name				Tax period ending (MMYY)
Fiduciary's name and title				
iduciary's address (number, street	and apartment numbe	er if applicable)		

Instructions for D-41P - please print clearly

Use the D-41 Payment Voucher to make any payment due on your D-41 return.

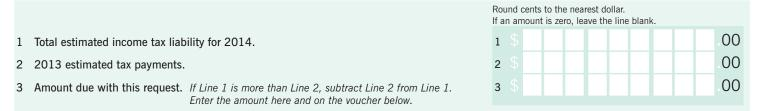
- Do not use this voucher to make estimated tax payments;
- Enter your payment amount;
- Enter your estate or trust FEIN or SSN;
- Enter name(s) and address(es) exactly as they are on your D-41 return;
- Make your check or money order payable to: DC Treasurer;
- Write the estate or trust FEIN/SSN, tax period and D-41 on your payment;
- Staple the payment to the D-41P Payment Voucher do not attach your payment to your return;
- Mail the D-41P with payment attached and D-41 return to the Office of Tax and Revenue, PO Box 96153, Washington, DC 20090-6153.

Notes:

- If your liability exceeds \$5,000 in any period, **you must pay electronically**. Visit www.taxpayerservicecenter.com.
- For electronic filers, in order to comply with banking rules, you will be asked the question "Will the funds for this payment come from an account outside of the United States?". If the answer is yes, you will be required to pay by check or credit card. Please notify this agency if your response changes in the future. If your payment is rejected, you may be subject to the District's dishonored check fee and additional penalties and interest.

FR-127F – Extension of Time to File a Fiduciary Income Tax Return

Important: Leave lines blank that do not apply. Fill this out to determine the amount due.



You must send payment in full with this voucher or your request will be denied. Make your check or money order payable to the DC Treasurer and attach it to the FR-127F voucher. Write the Estate or Trust SSN or FEIN and "2014 FR-127F" on your payment. You may not pay by credit card. Mail the bottom portion of this form with any payment by the original due date (not the filing extension date) of the D-41 return.

Detach at perforation, mail voucher and any payment due to the Office of Tax and Revenue, PO Box 96161, Washington DC 20090-6161.

/ernment of the trict of Columbia portant: Print in CAPITAL letters using black ink.	nsion of Time to File a ciary Income Tax Return		
Estate or trust's federal employer ID number	Estate or trust's social security number	Tax period ending (MMYY)	OFFICIAL USE ONLY Vendor ID#0000
			veridor ID#0000
Estate or trust name			
Fiduciary's name and title			
Fiduciary's address (number, street and apartment	/suite #, if applicable)		
City		State Zip Code + 4	
Amount submitted with this request	\$.00	
Revised 05/14	2014 FR-127F P1 Extension of Time to File Fiduciary Ir	come Tax Return	
ernment of the ric of Columbia portant: Print in CAPITAL letters using black ink.	nsion of Time to File a siary Income Tax Return		
Estate or trust's federal employer ID number	Estate or trust's social security number	Tax period ending (MMYY)	OFFICIAL USE ONLY
			Vendor ID#0000
Estate or trust name			Vendor ID#0000
Estate or trust name			Vendor ID#0000
			Vendor ID#0000
			Vendor ID#0000
Fiduciary's name and title	/suite #_ if applicable)		Vendor ID#0000
Fiduciary's name and title	/suite #, if applicable)		Vendor ID#0000
Fiduciary's name and title Fiduciary's address (number, street and apartment	/suite #, if applicable)	State Zin Code + 4	Vendor ID#0000
Fiduciary's name and title Fiduciary's address (number, street and apartment	/suite #, if applicable)	State Zip Code + 4	Vendor ID#0000
Fiduciary's name and title	/suite #, if applicable)	State Zip Code + 4	Vendor ID#0000

Instructions for Form FR-127F

Why file the FR-127F?

You should file this form if you cannot file the fiduciary income tax return by the due date. By filing this form, you can receive a 6-month extension of time to file. A filing extension is not an extension of the due date for paying any tax you may owe. Before filing for an extension, you should estimate the taxes you owe and pay that amount with the FR-127F by the due date of the D-41 return.

Additional extension for DC residents living or traveling outside the United States.

In addition to the 6-month extension, you may receive an additional 6-month extension. You must file for the first 6-month extension by the due date before applying for the additional extension of time to file. You must use Form FR-127F to request an extension of time to file a DC fiduciary return.

When is the Form FR-127F due?

- Calendar year filers: you must submit your request along with payment in full of any tax due by April 15, 2015.
- Fiscal year filers: you must submit your request along with payment in full of any tax due by the 15th day of the fourth month after the end of your fiscal year.

If you have an extension, when is your fiduciary income tax return due?

You may file your tax return any time before the extension expires.

Extension of time to file the D-41

- October 15, 2015 for calendar year filers; or
- Six (6) months after the due date for fiscal year filers.

Notes:

- If your liability exceeds \$5,000, you must pay electronically. Visit www.taxpayerservicecenter.com.
- For electronic filers, in order to comply with banking rules, you will be asked the question "Will the funds for this payment come from an account outside of the United States?". If the answer is yes, you will be required to pay by check or credit card. Please notify this agency if your response changes in the future. If your payment is rejected, you may be subject to the District's dishonored check fee and additional penalties and interest.

Dishonored Checks

You will be charged \$65 for any payment you send to OTR that is not honored by your financial institution.

FR-127F – Extension of Time to File a Fiduciary Income Tax Return

Important: Leave lines blank that do not apply. Fill this out to determine the amount due.

		Round cents to the nearest dollar. If an amount is zero, leave the line blank.	
1	Total estimated income tax liability for 2014.	1 \$.00
2	2013 estimated tax payments.	2 \$	00
3	Amount due with this request. If Line 1 is more than Line 2, subtract Line 2 from Line 1. Enter the amount here and on the voucher below.	3 \$	00

You must send payment in full with this voucher or your request will be denied. Make your check or money order payable to the DC Treasurer and attach it to the FR-127F voucher. Write the Estate or Trust SSN or FEIN and "2014 FR-127F" on your payment. You may not pay by credit card. Mail the bottom portion of this form with any payment by the original due date (not the filing extension date) of the D-41 return.

Detach at perforation, mail voucher and any payment due to the Office of Tax and Revenue, PO Box 96161, Washington DC 20090-6161.

	nsion of Time to File a ciary Income Tax Return		
Estate or trust's federal employer ID number	Estate or trust's social security number	Tax period ending (MMYY)	OFFICIAL USE ONLY Vendor ID#0000
Estate or trust name			
Fiduciary's name and title			
Fiduciary's address (number, street and apartment	/suite #, if applicable)		
City		State Zip Code + 4	
Amount submitted with this request	\$.00	
Revised 05/14	2014 FR-127F P1 Extension of Time to File Fiduciary I	ncome Tax Return	
** <u> </u>			
rict of Columbia	nsion of Time to File a ciary Income Tax Return		
ernment of the Fiduc trict of Columbia portant: Print in CAPITAL letters using black ink.		1 4 1 2 7 0 3 Tax period ending (MMYY)	0FFICIAL USE ONLY Vendor ID#0000
ernment of the Fiduc rict of Columbia portant: Print in CAPITAL letters using black ink.	ciary Income Tax Return	1 4 1 2 7 0 3 Tax period ending (MMYY)	
ernment of the Fiduc rict of Columbia portant: Print in CAPITAL letters using black ink. Estate or trust's federal employer ID number	ciary Income Tax Return	1 4 1 2 7 0 3 Tax period ending (MMYY)	
ernment of the Fiduce trict of Columbia portant: Print in CAPITAL letters using black ink. Estate or trust's federal employer ID number Estate or trust name	ciary Income Tax Return	1 4 1 2 7 0 3 Tax period ending (MMYY)	
Fiduce trict of Columbia portant: Print in CAPITAL letters using black ink. Estate or trust's federal employer ID number Estate or trust name	ciary Income Tax Return	Tax period ending (MMYY)	
Fiduce rernment of the Fiduce trict of Columbia portant: Print in CAPITAL letters using black ink. Estate or trust's federal employer ID number Estate or trust name Fiduciary's name and title	Estate or trust's social security number	1 4 1 2 7 0 3 Tax period ending (MMYY)	
Fiduce rernment of the Fiduce trict of Columbia portant: Print in CAPITAL letters using black ink. Estate or trust's federal employer ID number Estate or trust name Fiduciary's name and title	Estate or trust's social security number	Tax period ending (MMYY)	
rernment of the Fiduc trict of Columbia portant: Print in CAPITAL letters using black ink. Estate or trust's federal employer ID number	Estate or trust's social security number	1 4 1 2 7 0 3 Tax period ending (MMYY) State Zip Code + 4	
Fiduce remment of the Fiduce trict of Columbia portant: Print in CAPITAL letters using black ink. Estate or trust's federal employer ID number Estate or trust name Fiduciary's name and title Fiduciary's address (number, street and apartment	Estate or trust's social security number		
Fiduce remment of the Fiduce trict of Columbia portant: Print in CAPITAL letters using black ink. Estate or trust's federal employer ID number Estate or trust name Fiduciary's name and title Fiduciary's address (number, street and apartment	Estate or trust's social security number		

Instructions for Form FR-127F

Why file the FR-127F?

You should file this form if you cannot file the fiduciary income tax return by the due date. By filing this form, you can receive a 6-month extension of time to file. A filing extension is not an extension of the due date for paying any tax you may owe. Before filing for an extension, you should estimate the taxes you owe and pay that amount with the FR-127F by the due date of the D-41 return.

Additional extension for DC residents living or traveling outside the United States.

In addition to the 6-month extension, you may receive an additional 6-month extension. You must file for the first 6-month extension by the due date before applying for the additional extension of time to file. You must use Form FR-127F to request an extension of time to file a DC fiduciary return.

When is the Form FR-127F due?

- Calendar year filers: you must submit your request along with payment in full of any tax due by April 15, 2015.
- Fiscal year filers: you must submit your request along with payment in full of any tax due by the 15th day of the fourth month after the end of your fiscal year.

If you have an extension, when is your fiduciary income tax return due?

You may file your tax return any time before the extension expires.

Extension of time to file the D-41

- October 15, 2015 for calendar year filers; or
- Six (6) months after the due date for fiscal year filers.

Notes:

- If your liability exceeds \$5,000, **you must pay electronically**. Visit www.taxpayerservicecenter.com.
- For electronic filers, in order to comply with banking rules, you will be asked the question "Will the funds for this payment come from an account outside of the United States?". If the answer is yes, you will be required to pay by check or credit card. Please notify this agency if your response changes in the future. If your payment is rejected, you may be subject to the District's dishonored check fee and additional penalties and interest.

Dishonored Checks

You will be charged \$65 for any payment you send to OTR that is not honored by your financial institution.

D-41ES Estimated Payment for Fiduciary Income Tax

Instructions:

- Use the D-41ES Estimated Payment Return to make any estimated tax payments for your D-41 return.
- Enter your payment amount.
- Enter your estate or trust FEIN or SSN.
- Enter name(s) and address exactly as they are on your return.
- Make your check or money order payable to the DC Treasurer.
- Write the estate or trust FEIN/SSN, tax period and D-41 on your payment (check or money order).
- Mail the D-41ES with payment to the Office of Tax and Revenue, PO Box 96150, Washington, DC 20090-6150.

Notes:

- If your liability exceeds \$5,000 in any period, you must pay electronically. Visit www.taxpayerservicecenter.com
- For electronic filers, in order to comply with the banking rules, you will be asked the question, "Will the funds for this payment come from an account outside of the United States". If the answer is yes, you will be required to pay by check or credit card. Please notify this agency if your response changes in the future. If your payment is rejected, you may be subject to the District's dishonored check fee and additional penalties and interest.

Send the D-41ES to: Office of Tax and Revenue, PO Box 96150, Washington, DC 20090-6150

Government of the District of Columbia ortant: Print in CAPITAL letters			d Payment for Income Tax	
uarterly payment			00	1 5 0 4 1 0 7 1 0 0 0 0
Estate or trust's federal employ	er ID number E	Estate or trust's so	ocial security number	OFFICIAL USE ONLY Vendor ID#0000
Estate or trust name				Tax period ending (MM/YY)
Fiduciary's name and title				
Fiduciary's address (number, stre	et and anartment/suite	# if applicable)		
City			State	Zip Code + 4
Rev. 05/14		2015 D-41ES		Voucher number: Due date:
			nt for Fiduciary Income Tax	
ortant: Print in CAPITAL letters		Estimated	d Payment for Income Tax	
ortant: Print in CAPITAL letters Quarterly payment dollars only)	using black ink.	Estimated Fiduciary	d Payment for Income Tax	1 5 0 4 1 0 7 1 0 0 0 0 OFFICIAL USE ONLY
ortant: Print in CAPITAL letters	using black ink.	Estimated Fiduciary	d Payment for Income Tax	0FFICIAL USE ONLY Vendor ID#0000
Estate or trust name	using black ink.	Estimated Fiduciary	d Payment for Income Tax	
bisite of continua ortant: Print in CAPITAL letters Quarterly payment dollars only) Estate or trust's federal employ	using black ink.	Estimated Fiduciary	d Payment for Income Tax	Vendor ID#0000
Estate or trust name	er ID number E	Estimated Fiduciary	d Payment for Income Tax	Vendor ID#0000
Estate or trust name Fiduciary's name and title	er ID number E	Estimated Fiduciary	d Payment for Income Tax	Vendor ID#0000
Estate or trust name Fiduciary's name and title	er ID number E	Estimated Fiduciary	d Payment for Income Tax	Vendor ID#0000
Estate or trust name Fiduciary's name and title	er ID number E	Estimated Fiduciary	d Payment for Income Tax	Vendor ID#0000
Estate or trust name Fiduciary's name and title	er ID number E	Estimated Fiduciary	d Payment for r Income Tax 00 ocial security number	Tax period ending (MM/YY) Image: Im

D-41ES Estimated Payment for Fiduciary Income Tax

Instructions:

- Use the D-41ES Estimated Payment Return to make any estimated tax payments for your D-41 return.
- Enter your payment amount.
- Enter your estate or trust FEIN or SSN.
- Enter name(s) and address exactly as they are on your return.
- Make your check or money order payable to the DC Treasurer.
- Write the estate or trust FEIN/SSN, tax period and D-41 on your payment (check or money order).
- Mail the D-41ES with payment to the Office of Tax and Revenue, PO Box 96150, Washington, DC 20090-6150.

Notes:

- If your liability exceeds \$5,000 in any period, you must pay electronically. Visit www.taxpayerservicecenter.com
- For electronic filers, in order to comply with the banking rules, you will be asked the question, "Will the funds for this payment come from an account outside of the United States". If the answer is yes, you will be required to pay by check or credit card. Please notify this agency if your response changes in the future. If your payment is rejected, you may be subject to the District's dishonored check fee and additional penalties and interest.

Send the D-41ES to: Office of Tax and Revenue, PO Box 96150, Washington, DC 20090-6150

Government of the District of Columbia ortant: Print in CAPITAL letter		Estimated Paym Fiduciary Incom	ient for ie Tax	
Quarterly payment		.00		1 5 0 4 1 0 7 1 0 0 0 0
dollars only)	oyer ID number E	state or trust's social securit	y number	OFFICIAL USE ONLY Vendor ID#0000
Estate or trust name				Tax period ending (MM/YY)
Fiduciary's name and title				
Fiduciary's address (number, st	reat and anartment/cuite	# if applicable)		
City			State	Zip Code + 4
Rev. 05/14		2015 D-41ES Estimated Payment for Fiducia	nu lun un Tur	Voucher number: Due date:
Government of the District of Columbia ortant: Print in CAPITAL letter		Estimated Paym Fiduciary Incom	ent for	
District of Columbia		Estimated Paym	ent for	
District of Columbia	s using black ink.	Estimated Paym Fiduciary Incom	nent for ne Tax	0FFICIAL USE ONLY Vendor ID#0000
District of Columbia Cortant: Print in CAPITAL letter Quarterly payment dollars only)	s using black ink.	Estimated Paym Fiduciary Incom	nent for ne Tax	
District of Columbia Contract: Print in CAPITAL letter Quarterly payment dollars only) S Estate or trust's federal emplo Estate or trust name	s using black ink.	Estimated Paym Fiduciary Incom	nent for ne Tax	Vendor ID#0000
District of Columbia Cortant: Print in CAPITAL letter Quarterly payment dollars only) S Estate or trust's federal emplo	s using black ink.	Estimated Paym Fiduciary Incom	nent for ne Tax	Vendor ID#0000
District of Columbia Contrant: Print in CAPITAL letter Quarterly payment dollars only) S Estate or trust's federal employ Estate or trust name Fiduciary's name and title	s using black ink.	Estimated Paym Fiduciary Incom	nent for ne Tax	Vendor ID#0000
District of Columbia Contract: Print in CAPITAL letter Quarterly payment dollars only) S Estate or trust's federal emplo Estate or trust name	s using black ink.	Estimated Paym Fiduciary Incom	nent for ne Tax	Vendor ID#0000
District of Columbia Contrant: Print in CAPITAL letter Quarterly payment dollars only) S Estate or trust's federal employ Estate or trust name Fiduciary's name and title	s using black ink.	Estimated Paym Fiduciary Incom	nent for ne Tax	Vendor ID#0000
District of Columbia Contrant: Print in CAPITAL letter Quarterly payment dollars only) S Estate or trust's federal employ Estate or trust name Fiduciary's name and title	s using black ink.	Estimated Paym Fiduciary Incom	nent for ne Tax	Vendor ID#0000
District of Columbia Contrant: Print in CAPITAL letter Quarterly payment dollars only) Estate or trust's federal emplo Estate or trust name Fiduciary's name and title	s using black ink.	Estimated Paym Fiduciary Incom	ent for ne Tax	Vendor ID#0000

Need assistance?

File or pay online: www.taxpayerservicecenter.com

Get tax forms

Download forms at www.taxpayerservicecenter.com Request forms by mail: 202-442-6546 Pick up forms:

> **Office of Tax and Revenue** 1101 4th St SW 2nd Floor

8:15 am–5:30 pm

Reeves Center 2000 14th St NW Lobby 7 am–7 pm

One Judiciary Square 441 4th St NW Lobby 7 am–7 pm Wilson Building 1350 Pennsylvania Av NW Lobby 7 am–7pm Municipal Center 300 Indiana Av NW Lobby 6:30 am–8 pm

MLK Jr Memorial Library 901 G St NW Business Information Center during regular library hours

Ask tax questions; get tax forms preparation help free

Contact our Customer Service Center: 202-727-4TAX(4829)

Visit our Walk-In Center, 1101 4th St SW, 2nd Floor

Regular hours: 8:15 am-5:30 pm, Monday-Friday

Are you unable to hear or speak? Call the DC Relay Service, 202-727-3363.

[Spanish] Si necesita ayuda en Español, por favor llame al <u>(202) 727-4829</u> para proporcionarle un intérprete <u>de manera gratuita</u>.

[Vietnamese] Nếu quý vị cần giúp đỡ về tiếng Việt, xin gọi (202) 727-4829 để chúng tôi thu xếp có thông dịch viên đến giúp quý vị **miễn phí**.

[French] Si vous avez besoin d'aide en Français appelez-le <u>(202) 727-4829</u> et l'assistance d'un interprète vous sera <u>fournie gratuitement</u>.

[Amharic] በአማርኛ እርዳታ ከሌለጉ በ <u>(202) 727-4829</u> ይደውሉ። የ<u>ነፃ</u> አስተርንሚ ይመደብልዎታል።

[Korean] 한국어로 언어 지원이 필요하신 경우 <u>(202) 727-4829</u> 로 연락을 주시면 <mark>무료로</mark> 통역이 제공됩니다.

[Chinese] 如果您需要用(中文)接受幫助,請電洽 (202) 727-4829 將 発費 向您提供口譯員服務。